

# PATHFINDER

NITHERE



The all-new Nissan Pathfinder has been redesigned from the ground up, boasting the combination of versatile design, comfortable seating across three rows, cuttingedge technology and a broad suite of the latest Nissan Intelligent Mobility safety features.

With a powerful V6 engine, nine-speed automatic transmission and available Intelligent 4x4 with seven Drive & Terrain Modes, it's no longer about where you adventure; but who you are when you come home.

The all-new Nissan Pathfinder. Come home different.



THE OTHER DESIGNATION.

## 3.5L V6 Petrol engine

The impressive 3.5L V6 petrol engine offers dynamic performance at every turn. With 202kW power and 340Nm of torque on tap, you'll feel confident on the road, from overtaking at highway speeds to hauling the family with toys in tow.

## New 9-speed automatic transmission

With steering wheel mounted paddle shifters, you're able to feel the quick response and enhanced control from the new 9-speed automatic transmission at your fingertips. Made with maximum fuel efficiency in mind.

## Towing

With all that power comes great towing capacity. The all-new Pathfinder puts you in control of 2,700kg maximum braked towing capacity<sup>‡</sup> so you can bring more of your favourites, and come home different.

Overseas pre-production model shown with optional accessories. ‡ Towing capacity is subject to towbar/towball capacity and is based on the fitment of a Genuine Nissan towbar. Towing capacity figure described is a maximum figure. Actual towing capacity depends on the laden mass of the vehicle, driving conditions, fitment of any accessories or towing equipment limitations including the maximum towball download. The maximum towball download for this vehicle is 2700kg.





## Intelligent 4x4

More grip means less slip. The Pathfinder Intelligent 4x4 system features a new direct coupling system that delivers enhanced traction paired with precise and stable handling. You'll enjoy immediate and responsive traction with minimal wheel slippage.

## Dial in adventure

O

Select one of up to seven drive and terrain modes, each specifically designed to match the environment – whether that's snow, sand, mud or towing. Select Auto mode for everyday driving, Sport mode for overtaking, or Eco mode to help you maximize efficiency.

SNOW

SPORT

SAND

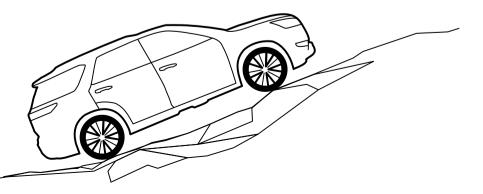
TOW

## Hill Start Assist<sup>^</sup> and Hill Descent Control<sup>\*^</sup>

When you travel steeper paths, Hill Start Assist helps prevent rollback on inclines whilst Hill Descent Control\*^ helps you descend steep grades at a controlled speed.

Overseas pre-production model shown with optional accessories. ^Driver's aid(s) only, not a substitute for safe driving. Always monitor your surroundings when driving





## $\mathsf{ProPILOT}^{\vartriangle}$

ProPILOT<sup>△</sup> allows you to enjoy your highway commute by automatically keeping up with traffic flow and helping keep you centered in your lane through a combination of automated steering, acceleration and braking. This intelligent safety technology helps ease driver workload in heavy highway traffic and long commutes at the push of a button.



## Intelligent Around View<sup>®</sup> Monitor with Moving Object Detection

Keep your pride and your wheels intact. The Intelligent Around View<sup>®</sup> Monitor makes parking easier with a virtual composite 360 degree birds-eye view of your Pathfinder. You can select front, rear and curb side views for a better look. The system also gives you an on-screen alert when it detects moving objects near your vehicle.

## Intelligent Rear View Mirror<sup>^</sup>

Rear view mirrors are simple and effective. But when you're driving around the entire family, or loaded up with cargo, there are limitations to what you can see. Using a camera installed at the rear of the vehicle, this technology allows the driver to switch between regular mirror view and the digital view fed by a camera. The camera view displayed on the screen mimics the appearance of a traditional mirror, but without potential obstructions.

Overseas pre-production model shown.

 $\Delta$  ProPILOT cannot prevent collisions. It is the driver's responsibility to be in control of the vehicle at all times. Always monitor traffic conditions and keep both hands on the steering wheel. System operates only when lane markings are detected. Does not function in all weather, traffic and road conditions. System has limited control capability and the driver may need to steer, brake or accelerate at any time to maintain safety.

\* Driver's aid(s) only. It cannot completely cover blind spots and may not detect moving objects. Always check surroundings before moving vehicle.

^ Ti-L model only. Driver's aid only, not a substitute for safe driving. Always monitor your surroundings when driving.







## Call it protective instinct.

PATHFINDER

84

Be surrounded with the suite of Nissan Intelligent Mobility safety features that can monitor in front, behind and on either side of your Pathfinder and can step in when you need it most.



#### INTELLIGENT EMERGENCY BRAKING

By monitoring speed and distance between your Pathfinder and the vehicle ahead, Intelligent Emergency Braking\* can automatically engage the Pathfinder's brakes to help avoid a frontal collision or lessen the severity of an impact. And when it detects a pedestrian in the crosswalk, it can stop you in your tracks.



#### REAR EMERGENCY BRAKING

Like having eyes in the back of your head, Pathfinder watches for stationary items behind you that may be hidden from your view. Large or small, Rear Emergency Braking\* will detect objects before they are viewable in the rear-view mirror. And it assists in collision avoidance by warning the driver and braking automatically when there is a risk of collision.



#### REAR CROSS TRAFFIC ALERT

Perfect for tight parking lots. Rear Cross Traffic Alert\* assists the driver in avoiding a collision by warning the driver of vehicles approaching from either side when reversing, making sure every angle is covered.



#### INTELLIGENT BLIND SPOT INTERVENTION

Blind spots are a thing of the past, now that the Pathfinder can determine whether it's safe to change lanes. If there is a vehicle detected when changing lanes, Intelligent Blind Spot Intervention\* can gently apply braking force to help move you back to your lane.



#### INTELLIGENT LANE INTERVENTION

Stay between the lines. When lane markings are clear, Intelligent Lane Intervention\* can detect if you're straying out of your lane and can tap the brakes to help gently guide you back.

Overseas pre-production model shown.

\* Driver's aid(s) only, not a substitute for safe driving. Always monitor your surroundings when driving.

## A rugged redesign

The all-new Pathfinder has been redesigned from the ground up to convey a sense of strength and capability.

This authentic look features a wide stance, strong Nissan V-motion front grille, wheel arch flares and short front overhang.

An optional two-tone roof is a first for Pathfinder, and a bold satin chrome PATHFINDER badge rests proudly across the width of the tailgate to complete the rugged redesign.



Overseas pre-production model shown. \*Two-tone paint available at extra cost.



## The best view from every seat

The all-new Pathfinder range lets you choose from an 8-seat cabin configuration (2:3:3) on Ti models or opt for the Ti-L models 7-seat cabin configuration (2:2:3) complete with second-row captain's chairs. Come home different in an interior crafted to feel like a sanctuary after long days out.



Overseas pre-production model shown. > Latch element of the Latch and Glide® Technology requires ISOFIX compatible child seats. Do not perform the slide forward function with the child restraint system occupied.

### Second row captain's chairs

Captain's chairs, standard on the Ti-L model, bring first-class comfort to the second row. The centre console provides loads of extra storage space, and can be removed to allow easy access to the third row seats.

### B EZ FLEX<sup>®</sup> seating system No more musical chairs just to load up the family. The EZ

No more musical chairs just to load up the family. The EZ FLEX® Seating System features Latch and Glide®> that makes for easy access to the third-row seats. Just push a button, and the seat automatically tilts and glides forward – even if there's a child seat attached – and works from both sides of the vehicle.

# Tri-zone climate control & rear-door sunshades

All-new Pathfinder makes it easy to achieve the optimal cabin environment for any situation. Standard tri-zone climate control means you and your co-pilots can find comfort with three individual temperature controls. Those in the second row can set their own temperature too. Built-in sliding rear-door sunshades are standard on Ti & Ti-L models to help remove the heat from direct sunlight.



## Cutting edge displays and connectivity

The available 12.3-inch widescreen TFT instrument cluster display features digital gauges and is fully customizable, letting you pull up a map display, turn-by-turn directions, driving-aid information and much more via steering wheel mounted controls.



## 9.0-inch Touchscreen with satellite navigation

Big, bold, and easy to read. A new 9.0-inch touchscreen display with satellite navigation is standard across the Pathfinder range, so you can map your road trips easily and in high-definition. Android Auto<sup>TMA</sup> device mirroring is standard, as well as wireless Apple CarPlay<sup>®</sup>, meaning you no longer have to plug-in your iPhone<sup>®</sup>. Your old cable is now officially obsolete.



## 13 Speaker BOSE® premium audio system

You choose the soundtrack, and the all-new Pathfinder will make sure it sounds great through the BOSE® premium audio system. Custom engineered for the Pathfinder interior, it surrounds you in excellent sound pouring out through 13 speakers — including a dual subwoofer.

Overseas pre-production model shown.

require a USB connection.



## 10.8-inch Heads-up display

Eyes on the road, and the stats. The 10.8-inch heads-up display serves essential information, including speed, next-turn directions and more, which are projected onto your windshield, keeping your eyes on the road ahead.

## Standard Features:

• 3.5L V6 petrol engine

- 9-speed automatic transmission
- 8-seat configuration (2:3:3)
- Intelligent 4x4 with seven drive & terrain modes
- EZ FLEX® seating system with Latch and Glide>
- Tri-zone automatic climate control
- Heated front seats
- 10.8" Head-Up Display
- 9.0" touchscreen display
- Satellite navigation
- Android Auto™^ & wireless Apple CarPlay®^
- 7.0" TFT Advanced Drive-Assist® Display instrument cluster
- Rear view camera & rear parking sensors
- Intelligent Forward Collision Warning
- Intelligent Emergency Braking with junction assist
- & pedestrian/cyclist detection
- Privacy Glass (second row & rear windows)
- Silver roof rails

- Leather accented\* seat trim
- Intelligent Cruise Control
- LED head & tail lights
- 13 speaker BOSE<sup>®</sup> premium audio system
- Built-in rear door sunshades
- Heated second row outboard seats
- Automatic dimming internal rear view mirror
- Wireless charger°
- Silver roof rails
- 18-inch Machine finished alloy wheels

## Optional features:

• Two tone roof<sup>#</sup> (with black roof, rear spoiler, shark fin antenna, door mirrors and roof rails)

## ⊤i–I



## Ti-L includes Ti features plus / or:

- 7-seat configuration (2:2:3)
- Second row slide, recline & fold down captain's chairs
- 12.3-inch TFT Advanced Drive-Assist<sup>®</sup> instrument cluster display
- Intelligent rear view mirror
- Tilt & slide electric sunroof with panoramic glass roof
- Quilted leather accented\* seat trim
- Memory system (driver seat, steering wheel & external rear vision mirrors)
- 12-Way Power driver seat
- 4-Way Power passenger seat

Overseas pre-production model shown.

- \* Leather-accented features and upholstery may contain synthetic material. Minor trim variations may occur from time to time. Leather-accented seat trim applies to first & second rows only.
- ° Compatible device required.
- # Two-tone paint available at extra cost.




	Ventilated front seats
	Automatic rain sensing wipers
	Chrome side moulding
	20-inch machine finished alloy
	Ambient interior lighting
C	Optional features:

• Two tone roof<sup>#</sup> (with black roof, rear spoiler, shark fin antenna, door mirrors and roof rails)

alloy wheels

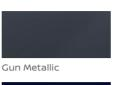
#### PAINT

#### **BODY COLORS**













Scarlet Ember



Deep Ocean Blue Pearl

#### **TWO-TONE COLORS**



Ivory Pearl with black roof#



Scarlet Ember with black roof#



Gun Metallic with black roof#




Boulder Grey with black roof#



Obsidian Green with black roof#

### TRIMS





# Two tone paint available at extra cost

\* Leather-accented features and upholstery may contain synthetic material. Minor trim variations may occur from time to time. Leather-accented seat trim applies to first & second rows only.

Nissan has taken care to ensure that the colour swatches presented here are the closest possible representations of actual vehicle colours. Swatches may vary slightly due to the printing process and whether viewed in daylight, fluorescent or incandescent light. Please see the actual colours at your local Nissan Dealer.



Nissan Intelligent Mobility moves you one step ahead. In cars that feel like an extension of you, helping you see more and sense more, reacting with you, and sometimes even for you. Nissan Intelligent Mobility is about a better future – moving us to a world that's safer, more sustainable, and exciting.





@NissanNZ

nissan.co.nz

0